INTENDED FOR USE ON COLD WATER SERVICES

- 1. Handle parts carefully, do not drop, protect threads from damage.
- 2. Do not interchange parts with other manufacturers.
- USE A SMOOTH-JAWED ADJUSTABLE WRENCH that fully and evenly engages wrenching flats. Loose fitting wrenches and pipe wrenches may distort and damage the part resulting in leakage.
- AWWA and tapered pipe threads require a good quality sealant or PTFE tape before mating.
- Use only pipes and fittings intended for use together. Check specifications.
- Use stainless steel inserts to reinforce flexible plastic pipes.
- 7. Piping must be round and cut square, clean, and smooth with proper tools. **Do Not Use A Hacksaw**.
- PRESSURE TEST ALL JOINTS. VALVES AND FITTINGS BEFORE BACKFILLING.
- Do not allow water to freeze within valves and fittings. Expansion of ice may damage the part. DAMAGE DUE TO IMPROPER INSTALLATION. HANDLING OR FREEZING OF WATER IN THE PART WILL VOID THE WARRANTY.

3210-646

800.292.2737 | sales@aymcdonald.com | aymcdonald.com

10/19



INTENDED FOR USE ON COLD WATER SERVICES

- 1. Handle parts carefully, do not drop, protect threads from damage.
- Do not interchange parts with other manufacturers.
- USE A SMOOTH-JAWED ADJUSTABLE WRENCH that fully and evenly engages wrenching flats. Loose fitting wrenches and pipe wrenches may distort and damage the part resulting in leakage.
- AWWA and tapered pipe threads require a good quality sealant or PTFE tape before mating.
- Use only pipes and fittings intended for use together. Check specifications.
- Use stainless steel inserts to reinforce flexible plastic pipes.
- Piping must be round and cut square, clean, and smooth with proper tools. Do Not Use A Hacksaw.
- PRESSURE TEST ALL JOINTS. VALVES AND FITTINGS BEFORE BACKFILLING.
- Do not allow water to freeze within valves and fittings. Expansion of ice may damage the part. DAMAGE DUE TO IMPROPER INSTALLATION. HANDLING OR FREEZING OF WATER IN THE PART WILL VOID THE WARRANTY.



INTENDED FOR USE ON COLD WATER SERVICES

- 1. Handle parts carefully, do not drop, protect threads from damage.
- 2. Do not interchange parts with other manufacturers.
- 3. USE A SMOOTH-JAWED ADJUSTABLE WRENCH that fully and evenly engages wrenching flats. Loose fitting wrenches and pipe wrenches may distort and damage the part resulting in leakage.
- 4. AWWA and tapered pipe threads require a good quality sealant or PTFE tape before mating.
- Use only pipes and fittings intended for use together. Check specifications.
- Use stainless steel inserts to reinforce flexible plastic pipes.
- 7. Piping must be round and cut square, clean, and smooth with proper tools. **Do Not Use A Hacksaw**.
- 8. PRESSURE TEST ALL JOINTS, VALVES AND FITTINGS BEFORE BACKFILLING.
- Do not allow water to freeze within valves and fittings. Expansion of ice may damage the part. DAMAGE DUE TO IMPROPER INSTALLATION. HANDLING OR FREEZING OF WATER IN THE PART WILL VOID THE WARRANTY.

3210-646

800.292.2737 | sales@aymcdonald.com | aymcdonald.com

10/19



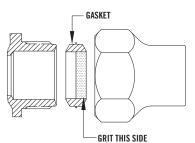
INTENDED FOR USE ON COLD WATER SERVICES

- 1. Handle parts carefully, do not drop, protect threads from damage.
- 2. Do not interchange parts with other manufacturers.
- 3. USE A SMOOTH-JAWED ADJUSTABLE WRENCH that fully and evenly engages wrenching flats. Loose fitting wrenches and pipe wrenches may distort and damage the part resulting in leakage.
- 4. AWWA and tapered pipe threads require a good quality sealant or PTFE tape before mating.
- 5. Use only pipes and fittings intended for use together. Check specifications.
- 6. Use stainless steel inserts to reinforce flexible plastic pipes.
- 7. Piping must be round and cut square, clean, and smooth with proper tools. **Do Not Use A Hacksaw**.
- 8. PRESSURE TEST ALL JOINTS, VALVES AND FITTINGS BEFORE BACKFILLING.
- Do not allow water to freeze within valves and fittings. Expansion of ice may damage the part. DAMAGE DUE TO IMPROPER INSTALLATION. HANDLING OR FREEZING OF WATER IN THE PART WILL VOID THE WARRANTY.

3210-646

10/19

- Use copper water pipe type K or L (ASTM B88) or CTS polyethylene tubing OD controlled SDR-9 (AWWA 901, ASTM D2737)
- Loosen nut to relax gasket/gripper combination and insert pipe through nut into the socket of the fitting.
- Push pipe in until it bottoms inside fitting body (with stops) or appropriate depth (without stops)
- 4. Tighten nut 1 1/2 turns after hand tight.



WARNING: It is unlawful in CALIFORNIA & VERMONT (effective 1/1/2010); MARYLAND (effective 1/1/2012); LOUISIANA (effective 1/1/2013) and the UNITED STATES OF AMERICA (effective 1/4/2014) to use any product in the installation or repair of any public water system or any plumbing in a facility or system that provides water for human consumption if the wetted surface area of the product has a weighted average lead content greater than 0.25%. This prohibition does not extend to service saddles used in California, Louisiana or under USA Public Law 111-380.

3210-646 800.292.2737 | sales@aymcdonald.com | aymcdonald.com

10/19

UNITED STATES OF AMERICA (effective 1/4/2014) to use any product in the installation or repair of any public water system or any plumbing in a facility or system that provides water for human consumption if the wetted surface area of the product has a weighted average lead content greater than 0.25%. This prohibition does not extend to service saddles used in California, Louisiana or under USA Public Law 111-380.

WARNING: It is unlawful in CALIFORNIA & VERMONT (effective 1/1/2010); MARYLAND (effective 1/1/2012); LOUISIANA (effective 1/1/2013) and the

3210-646 800.292.2737 | sales@aymcdonald.com | aymcdonald.com

10/19

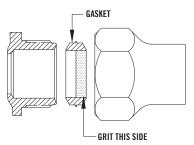


IMPORTANT NOTICE - READ CAREFULLY

Havetite

Haystite

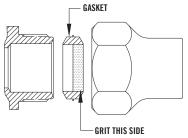
- Use copper water pipe type K or L (ASTM B88) or CTS polyethylene tubing OD controlled SDR-9 (AWWA 901, ASTM D2737)
- 2. Loosen nut to relax gasket/gripper combination and insert pipe through nut into the socket of the fitting.
- Push pipe in until it bottoms inside fitting body (with stops) or appropriate depth (without stops)
- 4. Tighten nut 1 1/2 turns after hand tight.



WARNING: It is unlawful in CALIFORNIA & VERMONT (effective 1/1/2010); MARYLAND (effective 1/1/2012); LOUISIANA (effective 1/1/2013) and the UNITED STATES OF AMERICA (effective 1/4/2014) to use any product in the installation or repair of any public water system or any plumbing in a facility or system that provides water for human consumption if the wetted surface area of the product has a weighted average lead content greater than 0.25%. This prohibition does not extend to service saddles used in California. Louisiana or under USA Public Law 111-380.

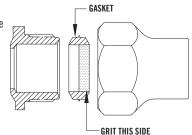


- Use copper water pipe type K or L (ASTM B88) or CTS polyethylene tubing OD controlled SDR-9 (AWWA 901, ASTM D2737)
- Loosen nut to relax gasket/gripper combination and insert pipe through nut into the socket of the fitting.
- 3. Push pipe in until it bottoms inside fitting body (with stops) or appropriate depth (without stops)
- 4. Tighten nut 1 1/2 turns after hand tight.



WARNING: It is unlawful in CALIFORNIA & VERMONT (effective 1/1/2010); MARYLAND (effective 1/1/2012); LOUISIANA (effective 1/1/2013) and the UNITED STATES OF AMERICA (effective 1/4/2014) to use any product in the installation or repair of any public water system or any plumbing in a facility or system that provides water for human consumption if the wetted surface area of the product has a weighted average lead content greater than 0.25%. This prohibition does not extend to service saddles used in California, Louisiana or under USA Public Law 111-380.

- 1. Use copper water pipe type K or L (ASTM B88) or CTS polyethylene tubing OD controlled SDR-9 (AWWA 901, ASTM D2737)
- 2. Loosen nut to relax gasket/gripper combination and insert pipe through nut into the socket of the fitting.
- Push pipe in until it bottoms inside fitting body (with stops) or appropriate depth (without stops)
- 4. Tighten nut 1 1/2 turns after hand tight.



10/19