Mª Donald

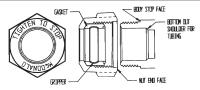
IMPORTANT NOTICE - READ CAREFULLY

McQuik ("Q") Series Compression Connectors

The A.Y. McDonald McQuik "Q" Series compression system is a simple convenient method of connection for tube size service materials (See table for approved tubing specs.)

The simple steps listed below will make your job easier and assure fast, safe and watertight connections:

- 1. Service tubing should always be **snaked** in the ditch.
- 2. Use a tube or pipe cutter to assure a square end. Make sure pipe is round. On copper tubing, use a rounding tool, if necessary. Surface should be clean and free of nicks.
- * 3. Insert stiffeners must be used with plastic tubing.
 - 4. Stab tube through the nut and into the socket of the valve or fitting until it bottoms out (some fittings may or may not have a stop).
 - 5. Tighten the McQuik "Q" Series nut to the stop. The end face of the nut is to contact the stop face of
 - 6. PRESSURE TEST FOR LEAKS BEFORE BACKFILLING.
 - 7. USE ONLY ON COLD WATER SERVICES.



Types of Pipe/Tubing for use with A.Y. McDonald Fittings (Outside Diameters listed)

	NOMINAL Size	TYPE K or L Copper Tube	POLYETHYLENE ASTM D2737 SDR 9 Tube Size 米	POLYBUTYLENE ASTM D2666 SDR 9 TUBE SIZE CLASS 250 **
	3/4"	<u>.872</u> .878	<u>.871</u> .879	<u>.875</u> .883
	1"	<u>1.121</u> 1.129	1.120 1.130	1.125 1.135
	1 1/4"	1.371 1.379	1.370 1.380	1.375 1.385
	1 1/2"	<u>1.621</u> 1.630	1.619 1.631	1.625 1.637
•	2"	2.120 2.130	2.119 2.131	2.125 2.137

3210-315

800.292.2737 | sales@avmcdonald.com | avmcdonald.com

3/22

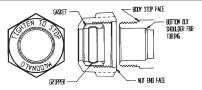
3/22

IMPORTANT NOTICE - READ CAREFULLY McQuik ("Q") Series Compression Connectors

The A.Y. McDonald McQuik "Q" Series compression system is a simple convenient method of connection for tube size service materials (See table for approved tubing specs.)

The simple steps listed below will make your job easier and assure fast, safe and watertight connections:

- 1. Service tubing should always be **snaked** in the ditch.
- 2. Use a tube or pipe cutter to assure a square end. Make sure pipe is round. On copper tubing, use a rounding tool, if necessary. Surface should be clean and free of nicks.
- * 3. Insert stiffeners must be used with plastic tubing.
- 4. Stab tube through the nut and into the socket of the valve or fitting until it bottoms out (some fittings may or may not have a stop).
- 5. Tighten the McQuik "Q" Series nut to the stop. The end face of the nut is to contact the stop face of
- 6. PRESSURE TEST FOR LEAKS BEFORE BACKFILLING.
- 7. USE ONLY ON COLD WATER SERVICES.



Installation Instructions

Types of Pipe/Tubing for use with A.Y. McDonald Fittings (Outside Diameters listed)

NOMINAL Size	TYPE K or L Copper Tube	POLYETHYLENE ASTM D2737 SDR 9 Tube Size 米	POLYBUTYLENE ASTM D2666 SDR 9 TUBE SIZE CLASS 250 **
3/4"	<u>.872</u>	<u>.871</u>	<u>.875</u>
	.878	.879	.883
1"	<u>1.121</u>	1.120	1.125
	1.129	1.130	1.135
1 1/4"	1.371 1.379	1.370 1.380	1.375
1 1/2"	1.621	1.619	1.625
	1.630	1.631	1.637
2"	2.120 2.130	2.119 2.131	<u>2.125</u> 2.137

3210-315

800.292.2737 | sales@avmcdonald.com | avmcdonald.com

3/22



IMPORTANT NOTICE - READ CARFFILLLY

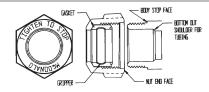
Installation Instructions

McQuik ("Q") Series Compression Connectors

The A.Y. McDonald McQuik "Q" Series compression system is a simple convenient method of connection for tube size service materials (See table for approved tubing specs.)

The simple steps listed below will make your job easier and assure fast, safe and watertight connections:

- 1. Service tubing should always be **snaked** in the ditch.
- 2. Use a tube or pipe cutter to assure a square end. Make sure pipe is round. On copper tubing, use a rounding tool, if necessary. Surface should be clean and free of nicks.
- * 3. Insert stiffeners must be used with plastic tubing.
 - 4. Stab tube through the nut and into the socket of the valve or fitting until it bottoms out (some fittings may or may not have a stop).
 - 5. Tighten the McQuik "Q" Series nut to the stop. The end face of the nut is to contact the stop face of
 - 6. PRESSURE TEST FOR LEAKS BEFORE BACKFILLING.
 - 7. USE ONLY ON COLD WATER SERVICES.



Types of Pipe/Tubing for use with A.Y. McDonald Fittings (Outside Diameters listed)

NOMINAL SIZE	TYPE K or L Copper Tube	POLYETHYLENE ASTM D2737 SDR 9 Tube Size 米	ASTM D2666 SDR 9 TUBE SIZE CLASS 250 米
3/4"	<u>.872</u>	<u>.871</u>	<u>.875</u>
	.878	.879	.883
1"	<u>1.121</u>	1.120	1.125
	1.129	1.130	1.135
1 1/4"	<u>1.371</u> 1.379	1.370 1.380	1.375
1 1/2"	<u>1.621</u>	1.619	1.625
	1.630	1.631	1.637
2"	2.120 2.130	2.119 2.131	2.125

M^c Donald

IMPORTANT NOTICE - READ CAREFULLY

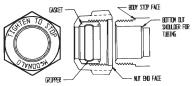
Installation Instructions

McQuik ("Q") Series Compression Connectors

The A.Y. McDonald McQuik "Q" Series compression system is a simple convenient method of connection for tube size service materials (See table for approved tubing specs.)

The simple steps listed below will make your job easier and assure fast, safe and watertight connections:

- 1. Service tubing should always be **snaked** in the ditch.
- 2. Use a tube or pipe cutter to assure a square end. Make sure pipe is round. On copper tubing, use a rounding tool, if necessary. Surface should be clean and free of nicks.
- * 3. Insert stiffeners must be used with plastic tubing.
- 4. Stab tube through the nut and into the socket of the valve or fitting until it bottoms out (some fittings may or may not have a stop).
- 5. Tighten the McQuik "Q" Series nut to the stop. The end face of the nut is to contact the stop face of
- 6. PRESSURE TEST FOR LEAKS BEFORE BACKFILLING.
- 7. USE ONLY ON COLD WATER SERVICES.



Types of Pipe/Tubing for use with A.Y. McDonald Fittings (Outside Diameters listed)

NOMINAL Size	TYPE K or L Copper Tube	POLYETHYLENE ASTM D2737 SDR 9 Tube Size 米	ASTM D2666 SDR 9 TUBE SIZE CLASS 250 **
3/4"	<u>.872</u> .878	<u>.871</u> .879	<u>.875</u> .883
1"	<u>1.121</u> 1.129	1.120 1.130	1.125 1.135
1 1/4"	1.371 1.379	1.370 1.380	1.375
1 1/2"	1.621 1.630	1.619 1.631	1.625
2"	2.120 2.130	2.119 2.131	2.125 2.137

800.292.2737 | sales@avmcdonald.com | avmcdonald.com

800.292.2737 | sales@avmcdonald.com | avmcdonald.com

3/22

3210-315

3210-315

IMPORTANT NOTICE - READ CAREFULLY

McQuik ("Q") Series Compression Connectors

A.Y. M^oDonald waterworks products are designed for reliable service. Like all brass products, however, they can be damaged by improper handling and use.

CAUTIONS

- 1. Protect threads. Avoid loose fitting wrenches. Do not drop or impact.
- 2. Use extra care with high water pressures (over 100 PSIG) and pipe or tubing over 1". Consult factory if desired.
- 3. Inspect and test all joints, valves and fittings before backfilling.
- 4. Backfill carefully so as to avoid damage to the service line and connections. Looping of the service lines is recommended to minimize strain.
- 5. DO NOT use Vaseline®, plumber's grease, or any other petroleum based product on seals or o-rings.

Damage caused by improper use and/or handling will void our warranty

WARNING: It is unlawful in CALIFORNIA & VERMONT (effective 1/1/2010); MARYLAND (effective 1/1/2012); LOUISIANA (effective 1/1/2013) and the UNITED STATES A OF AMERICA (effective 1/4/2014) to use any product in the installation or repair of any public water system or any plumbing in a facility or system that provides water for human consumption if the wetted surface area of the product has a weighted average lead content greater than 0.25%. This prohibition does not extend to service saddles used in California, Louisiana or under USA Public Law 111-380.

3210-315 800.292.2737 | sales@aymcdonald.com | aymcdonald.com 3/22

Mª Donald

IMPORTANT NOTICE - READ CAREFULLY

Installation Instructions

McQuik ("Q") Series Compression Connectors

A.Y. M^oDonald waterworks products are designed for reliable service. Like all brass products, however, they can be damaged by improper handling and use.

CAUTIONS

3210-315

- 1. Protect threads. Avoid loose fitting wrenches. Do not drop or impact.
- 2. Use extra care with high water pressures (over 100 PSIG) and pipe or tubing over 1". Consult factory if desired.
- 3. Inspect and test all joints, valves and fittings before backfilling.
- 4. Backfill carefully so as to avoid damage to the service line and connections. Looping of the service lines is recommended to minimize strain.
- 5. DO NOT use Vaseline®, plumber's grease, or any other petroleum based product on seals or o-rings.

Damage caused by improper use and/or handling will void our warranty

WARNING: It is unlawful in CALIFORNIA & VERMONT (effective 1/1/2010); MARYLAND (effective 1/1/2012); LOUISIANA (effective 1/1/2013) and the UNITED STATES F MERICA (effective 1/4/2014) to use any product in the installation or repair of any public water system or any plumbing in a facility or system that provides water for human consumption if the wetted surface area of the product has a weighted average lead content greater than 0.25%. This prohibition does not extend to service saddles used in California, Louisiana or under USA Public Law 111-380.

IMPORTANT NOTICE - READ CAREFULLY

Installation Instructions

McQuik ("Q") Series Compression Connectors

A.Y. M^oDonald waterworks products are designed for reliable service. Like all brass products, however, they can be damaged by improper handling and use.

CAUTIONS

- 1. Protect threads. Avoid loose fitting wrenches. Do not drop or impact.
- 2. Use extra care with high water pressures (over 100 PSIG) and pipe or tubing over 1". Consult factory if desired.
- 3. Inspect and test all joints, valves and fittings before backfilling.
- 4. Backfill carefully so as to avoid damage to the service line and connections. Looping of the service lines is recommended to minimize strain.
- 5. DO NOT use Vaseline®, plumber's grease, or any other petroleum based product on seals or o-rings.

Damage caused by improper use and/or handling will void our warranty

WARNING: It is unlawful in CALIFORNIA & VERMONT (effective 1/1/2010); MARYLAND (effective 1/1/2012); LOUISIANA (effective 1/1/2013) and the UNITED STATES A DF AMERICA (effective 1/4/2014) to use any product in the installation or repair of any public water system or any plumbing in a facility or system that provides water for human consumption if the wetted surface area of the product has a weighted average lead content greater than 0.25%. This prohibition does not extend to service saddles used in California, Louisiana or under USA Public Law 111-380.

3210-315

800.292.2737 | sales@aymcdonald.com | aymcdonald.com

Installation Instructions

3/22



IMPORTANT NOTICE - READ CAREFULLY

McQuik ("Q") Series Compression Connectors

A.Y. M^oDonald waterworks products are designed for reliable service. Like all brass products, however, they can be damaged by improper handling and use.

CAUTIONS

- 1. Protect threads. Avoid loose fitting wrenches. Do not drop or impact.
- 2. Use extra care with high water pressures (over 100 PSIG) and pipe or tubing over 1". Consult factory if desired.
- 3. Inspect and test all joints, valves and fittings before backfilling.
- 4. Backfill carefully so as to avoid damage to the service line and connections. Looping of the service lines is recommended to minimize strain.
- 5. DO NOT use Vaseline®, plumber's grease, or any other petroleum based product on seals or o-rings.

Damage caused by improper use and/or handling will void our warranty

WARNING: It is unlawful in CALIFORNIA & VERMONT (effective 1/1/2010); MARYLAND (effective 1/1/2012); LOUISIANA (effective 1/1/2013) and the UNITED STATES A OF AMERICA (effective 1/4/2014) to use any product in the installation or repair of any public water system or any plumbing in a facility or system that provides water for human consumption if the wetted surface area of the product has a weighted average lead content greater than 0.25%. This prohibition does not extend to service saddles used in California, Louisiana or under USA Public Law 111-380.