# SUBMITTAL DATA SHEET

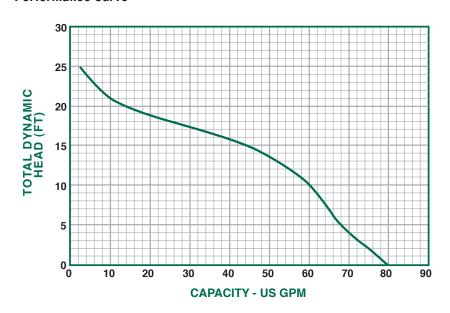
Sump, Sewage, & Effluent Pumps DuraMAC™ | Guardian

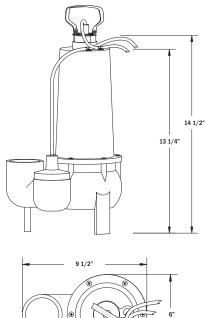
## 5050CTSJPAC24 Sewage Pump

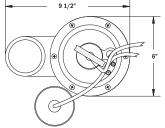




## **Performance Curve**







#### Performance

Model	Gallons per Minute in Feet									
	0	5	10	15	20	25				
5050CTSJ	80	68	60	44	13	2				

#### **Specifications**

Part No.	Model No.	HP	Volts	Hz	Amps	Construction	Discharge Size	Cord Length	Solids Handling	RPM	Phase	Wt.
6192-121	5050CTSJPAC24	1/2	120	60	7.6	Cast Iron	2"	10'	2"	3450	1	62

## SUBMITTAL INFORMATION

- 5050CTSJ 1/2 HP sewage pump with tethered switch
- 24" structural foam cover with gasket kit
- 24" x 24" durable structural foam sewage basin with 4" inlet
- 2" Full Flow Check Valve with Rubber Boots
- 4" Snap-In-Hub with stainless steel clamp
- Non-clogging stainless steel vortex impeller

NO-LEAD: The weighted average of the wetted surface of this no-lead product contacted by consumable water contains less than one quarter of one percent (0.25%) lead.



**A.Y. McDonald Mfg. Co.** 4800 Chavenelle Rd Dubuque, IA 52002

**Toll Free:** 1-800-292-2737 sales@aymcdonald.com aymcdonald.com

A.Y. McDonald considers the information on this assembly drawing correct when published. Item and option availability, including specifications, are subject to change without notice.

Submitted by: