SUBMITTAL DATA SHEET

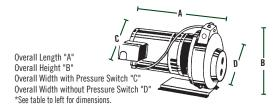
Jet Pumps Convertible | Shallow Well

8200 Series - Convertible

A.Y. McDonald offers a full line of shallow well and convertible jet pumps built for years of trouble free operation, with high-efficiency impellers and diffusers. The 8200 series convertible capacity is up to 65 gallons per minute (GPM) and pressures to 80 PSI.

All 8200 Series Convertible Pumps come with a 1 1/4" suction pipe and 1" top or side discharge. The sizes range from 1/2 to 1 horsepower (HP).



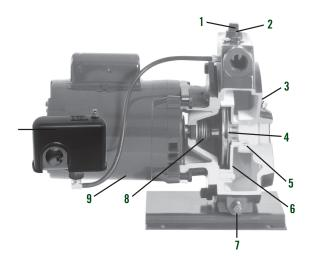


Models Available

Part	Model			*Max.						
No.	No.	HP	Volt	Amps	Impeller	A	В	C	D	WT
6161-101	8250	1/2	115 /230	11.2	plastic	15.5"	10"	10.5"	8"	42
6161-100	8251	1/2	115 /230	11.2	brass	15.5"	10"	10.5"	8"	44
6162-105	8270	3/4	230 /115	7.4	plastic	15"	10"	10.5"	8"	45
6162-100	8271	3/4	230 /115	7.4	brass	15"	10"	10.5"	8"	47
6163-105	8210	1	230 /115	8.8	plastic	15.5"	10"	10.5"	8"	48
6163-100	8211	1	230 /115	8.8	brass	15.5"	10"	10.5"	8"	50

Factory Voltage Setting listed first in bold type.

- *Maximum Amp. draw at factory voltage setting.
- See pump catalog for required Jet Ejectors



Shallow Well Performance without Jet Ejector

Model		Jet	Suction							MAX Shut		
No.	HP	Ejector*	Lift - Ft.	10	15	20	25	30	35	Off Pressure		
8250	1/2	Without	10	49.5	47	39.5	25	11		24		
8251	251 ¹⁷² Jet		20	45	40.5	28	11.5			34		
8270	2/4	Without	10	60	58	56	51.5	40		20		
8271 3/4 J		Jet	20	52	52	50	41	19		38		
8210	1	Without	10	65	63	61	57	50	41.5	40		
8211		Jet	20	54	53.5	52	48	41	26	42		

1 - Zinc Plated Plug

(With Pressure Gauge Tap & 1/4" plug)

2 - Internal Regulating Valve

(Manual adjustment for deep well only)

3 - Cast Iron Pump Body & Motor Adapter

4 - Imneller

Available in either dynamically balanced bronze or engineered thermoplastic

5 - Buna-N O-ring (In Body)

6 - Diffuser

Multi-volute engineered thermoplastic diffuser for maximum capacity and pressure

7 - Drain Plug

8 - Shaft Seal

Standard 5/8" ceramic carbon rotating mechanical seal

9 - Standard, Capactor Start, Nema J Motor

Built to NEMA specifications by nationally known manufacturers to assure local service availability. Choice of 1/2, 3/4 and 1 H.P. 60 Hz.

10 - Pressure Switch

Easily adjusted for higher or lower operating pressures

SUBMITTAL INFORMATION

Pressure switch factory settings:
1/2 HP High Capacity = 20-40 PSI
All 3/4 and 1 HP = 30-50 PSI

- Nema J (Threaded Shaft) Motor 7/16" 20 Threads
- Two pipe tappings 1" x 1 1/4"
- * Maximum Amp. Draw at factory voltage setting.

NO-LEAD: The weighted average of the wetted surface of this no-lead product contacted by consumable water contains less than one quarter of one percent (0.25%) lead.



A.Y. McDonald Mfg. Co. 4800 Chavenelle Rd Dubuque, IA 52002

Toll Free: 1-800-292-2737 sales@aymcdonald.com aymcdonald.com

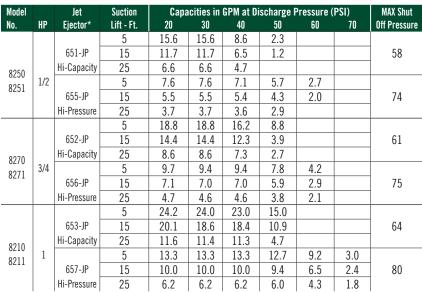
A.Y. McDonald considers the information on this assembly drawing correct when published. Item and option availability, including specifications, are subject to change without notice.

SUBMITTAL DATA SHEET

Jet Pumps Convertible | Shallow Well

8200 Series - Convertible





^{*}Jet Ejectors must be ordered separately

8200 Series - Convertible | Deep Well Performance at 20 PSI | For 20-40 PSI Pressure Switch Setting

Model		Well Casing	Jet										
No.	HP	Size	Ejector*	30	40	50	60	70	80	90	100	110	120
		4"	7508-JP	12.7	10.5	8.8							
8250	1 /0	4"	7509-JP		9.3	8.1	6.3	5.0	4.0				
8251	1/2	2"	7735-JP	11.3	9.4	7.9							
		2"	7736-JP		8.3	7.3	5.7	4.6					
8270		4"	7901-JP	16.1	13.0	9.6							
		4"	7906-JP			9.9	8.4	6.5	5.1				
	2/4	4"	7907-JP						4.7	3.9	3.3	2.5	
8271	3/4	2"	7808-JP	14.3	11.6	8.5							
		2"	7812-JP			8.9	7.5	5.8	4.6				
		2"	7813-JP						4.2	3.6	2.9	2.2	
8210 8211		4"	7901-JP	16.8	14.3	11.9							
		4"	7902-JP			11.8	9.9	8.1	6.3				
	,	4"	7903-JP						5.5	4.8	4.3	3.5	2.8
	1	2"	7808-JP	15.0	12.9	10.7							
		2"	7809-JP			10.4	8.8	7.2	5.6				
		2"	7810-JP						4.8	4.2	3.8	3.1	2.6

*Jet Ejectors must be ordered separately

NO-LEAD: The weighted average of the wetted surface of this no-lead product contacted by consumable water contains less than one quarter of one percent (0.25%) lead.



A.Y. McDonald Mfg. Co. 4800 Chavenelle Rd Dubuque, IA 52002

Toll Free: 1-800-292-2737 sales@aymcdonald.com aymcdonald.com

A.Y. McDonald considers the information on this assembly drawing correct when published. Item and option availability, including specifications, are subject to change without notice.

Submitted by: