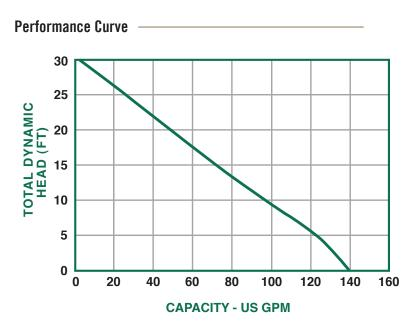
## SUBMITTAL DATA SHEET

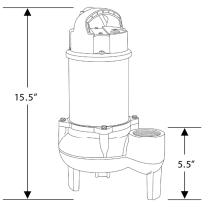
Sump, Sewage, & Effluent Pumps DuraMAC<sup>™</sup> | Guardian 5050CTSJ15, 5050CVSJ15 & 5050CTSJH25 1/2 HP High Volume Sewage Pump

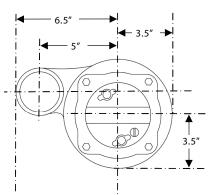


This high quality and dependable pump features a stainless steel housing and a cast iron base. With a built-in thermal overload protection for safety and a permanent split capacitor continuous duty motor. Convenient carrying handle is attached.



Performance								
Model	Gallons per Minute in Feet							
5050CTSJ15	0	5	10	15	20	25	30	
5050CVSJ15 5050CTSJH25	140	123	97	72	49	25	3	





## **Specifications**

Part	Model						Discharge	Cord	Solids			
No.	No.	HP	Volts	Hz	Amps	Construction	Size	Length	Handling	Switch	Phase	Wt.
6192-128	5050CTSJ15	1/2	120	60	12	Cast Iron / Stainless Steel	2"	15'	2"	Tethered	1	25
6192-129	5050CVSJ15	1/2	120	60	12	Cast Iron / Stainless Steel	2"	15'	2"	Vertical	1	25
6192-133	5050CTSJH25	1/2	120	60	12	Cast Iron / Stainless Steel	2"	25'	2"	Vertical	1	25

-	Split Capacitor Motor -

- 1/2 HP continuous duty, thermal protected
- Lifts water up to 30' of vertical height
- 15' power cord & 25' option

- SUBMITTAL INFORMATION
  - Large 2" discharge for high capacity pumping
  - Easily handles 2" solids
  - Non-clogging stainless steel vortex impeller
  - Vertical, tethered, or no float switch

NO-LEAD: The weighted average of the wetted surface of this no-lead product contacted by consumable water contains less than one quarter of one percent (0.25%) lead.



**A.Y. McDonald Mfg. Co.** 4800 Chavenelle Rd Dubuque, IA 52002

**Toll Free:** 1-800-292-2737 sales@aymcdonald.com aymcdonald.com

A.Y. McDonald considers the information on this assembly drawing correct when published. Item and option availability, including specifications, are subject to change without notice.

## Submitted by:

c(UL)us